


## Unit 10 Workbook



KINDERGARTEN



#### Unit 10 Workbook

Skills Strand KINDERGARTEN

Core Knowledge Language Arts® New York Edition



#### **Creative Commons Licensing**

This work is licensed under a Creative Commons Attribution-NonCommercial-ShareAlike 3.0 Unported License.



#### You are free:

to Share — to copy, distribute and transmit the work to  $\mathbf{Remix}$  — to adapt the work

#### Under the following conditions:

**Attribution** — You must attribute the work in the following manner:

This work is based on an original work of the Core Knowledge® Foundation made available through licensing under a Creative Commons Attribution-NonCommercial-ShareAlike 3.0 Unported License. This does not in any way imply that the Core Knowledge Foundation endorses this work.

**Noncommercial** — You may not use this work for commercial purposes.

**Share Alike** — If you alter, transform, or build upon this work, you may distribute the resulting work only under the same or similar license to this one.

#### With the understanding that:

For any reuse or distribution, you must make clear to others the license terms of this work. The best way to do this is with a link to this web page:

http://creativecommons.org/licenses/by-nc-sa/3.0/

Copyright © 2013 Core Knowledge Foundation www.coreknowledge.org

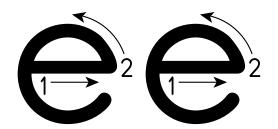
All Rights Reserved.

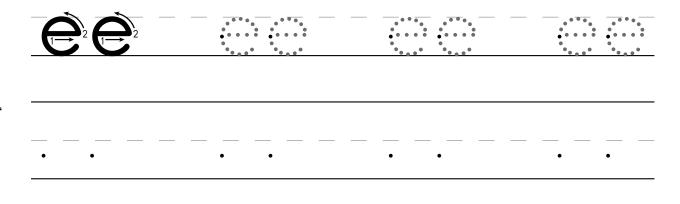
Core Knowledge Language Arts, Listening & Learning, and Tell It Again! are trademarks of the Core Knowledge Foundation.

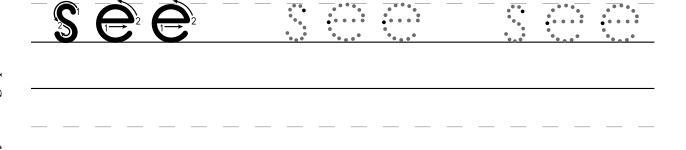
Trademarks and trade names are shown in this book strictly for illustrative and educational purposes and are the property of their respective owners. References herein should not be regarded as affecting the validity of said trademarks and trade names.

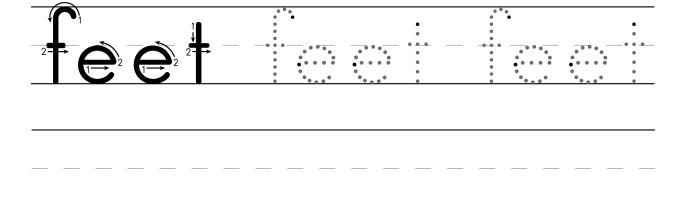
### Unit 10 Workbook

This workbook contains worksheets that accompany many of the lessons from the *Teacher Guide* for Unit 10. Each worksheet is identified by the lesson number in which it is used. The worksheets in this book do not include written instructions for students because the instructions would have words that are not decodable. Teachers will explain these worksheets to the students orally, using the instructions in the teacher guides. The workbook is a student component, which means each student should have a workbook.









# Directions: Have students write each word under its matching picture.

# sheep weeds feet queen









#### per

	F = 5 = 5 7	word.	
	Y	=	,
		meaning o	0
	100 4000 4000	ast one	
,	7	r rea	
	+	ar	
	1	ustrate	
	.,	111	
,	11.00	מסמומ	
	1000	tents s	
	2	2110	
	.,	1116	
,	1 577 55	2	
	,	220	
,	F 5 5	2072	
,	77	100	
	400	con	7
,	421. 2	students	
	$H_{200}$	$: \square ave$	
		rrections.	
		1	

feet

seems

needs

1. That kid \_\_\_\_

\_\_\_\_ mad.

2. Dad has socks on his

\_\_\_\_\_

\_\_\_\_

3. Ann \_\_\_\_ten in cash.

keep feed bee

4. Mom was stung by a

\_\_\_\_\_

5. What did Zack \_\_\_\_\_his dog?

6. I will \_\_\_\_\_ m

\_ my sheep

in a pen.

#### Scott and Lee

- 1. Scott's dad keeps . . .
  - a pig.
  - three hens.
  - a sheep.
- 2. The pig is kept in a . . .
  - shed.
  - pen.
  - $\bigcirc$  box.
- 3. Scott's mom k**ee**ps . . .
  - a pig.
  - () three hens.
  - a sheep.


#### **Dear Family Member,**

Have your child read each word and then write it under the matching picture. If necessary, identify the pictures for your child.



#### 1. bee





#### 2. tree





#### 3. feet





4. deer



5. teeth





6. sl**ee**p





#### Red Ants

- 1. Why was Lee's week bad?
  - A dog bit Lee.
  - ( ) A rat bit Lee.
  - Red ants bit Lee.
- 2. Scott swept the ants from Lee with . . .
  - a brush.
  - his hand.
  - $(\ )$  a tr**ee** branch.
- 3. Scott said . . .
  - "Munch on Lee."
  - () "Munch on sweets."
  - "Munch on plants and weeds."

	 	 	 _

#### The Bees

1. What stung Lee on his cheek and feet?

2. When did Scott get mad?

 - — — —	 	 	

#### **Dear Family Member,**

This is a story your child has read at school. Encourage your child to read the story to you, using his or her finger to point to each word, and then talk about it together. The bolded letters 'ee' are a new spelling your child is learning.



#### Scott and Lee

This is Scott Green. Scott is ten.

Scott's dad keeps a pig in a pen. Scott's mom keeps three hens. Scott keeps a sheep.

Lee the Sheep is Scott's pet. Scott feeds Lee and rubs him on the back. Lee is a sweet sheep.



- 1. Can a tree sing a song?
- 2. Is there a kid in this class with six feet?
- 3. <u>Are plants from</u> seeds?
- 4. <u>Are</u> the things in a shop fr**ee**?
- 5. Is th<u>ere</u> a kid in this class with thr**ee** hands?
- 6. Can a bee buzz?

17

7. Is a sh <b>ee</b> p a bug?	
8. <u>Are</u> plums sw <b>ee</b> t?	
9. Is grass green?	
10. Can we munch on rocks?	
11. Can plants see?	
12. Can a cat sl <b>ee</b> p?	

1. \_\_\_\_\_

2.\_\_\_\_\_

3.\_\_\_\_

4.\_\_\_\_

5.\_\_\_\_

6.\_\_\_\_

7. \_\_\_\_\_

| - - - - - - - - - | | \_\_\_\_\_\_

| - - - - - - - - - - - - - | \_\_\_\_\_\_

\_ \_ \_ \_ \_ \_ \_ \_ \_

m<u>e</u>

h<u>e</u>

 $W\!\underline{e}$ 

1. Seth has a hat that \_\_\_\_\_

got from his dad.

2. \_\_\_\_\_ <u>are</u> best pals.

3. I need to sweep the

deck. Will you help \_\_\_\_\_?

Unit 10

sh<u>e</u>

Which

be

4. If I get in the pond, I will

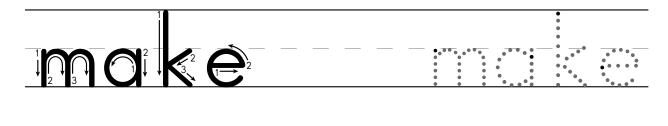
\_\_\_\_ wet.

5. \_\_\_\_ cup is his?

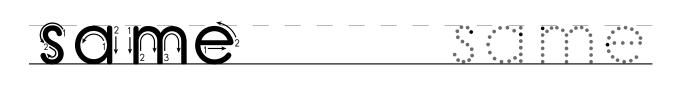
6. Mom has a dress that

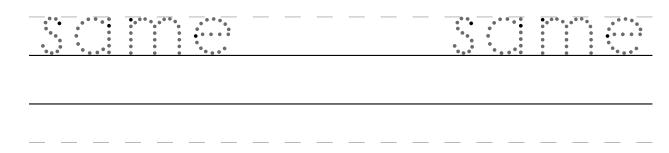
got from a shop.

## 









23

#### Print the word where it fits best.

1. t**a**p**e** 2. plane 3. skate

#### **Dear Family Member,**

This is a story your child has read at school. Encourage your child to read the story to you, and then talk about it together.



#### **Red Ants**

Lee the Sheep had a bad week last week. Red ants bit him on his legs and feet.

Scott had to sweep the ants with his hand to get rid of them.



Scott was mad at the ants.

"Ants," he said, "Lee is a sweet sheep. Feel free to munch on plants and weeds, but not on Lee!"

One of the ants said, "We feel bad. We will not munch on Lee. We will munch on plants and weeds."



Name \_\_\_\_\_

8.1

#### Cake and Grapes

1. What did Scott get to share with Jade?

2. What did Jade get to share with Scott?

ich kid (	9 <b>4</b> P	

#### **Dear Family Member,**

Have your child read and copy each word under the matching picture. If necessary, identify the pictures for your child.



cake lake

gr**a**p**e**s

cane









# snake cape plate rake














cap cape



man mane



tap tape



plan plane



rat rate



fat fate



pan pane



mad made



scrap scrape



at ate



cap cape



man mane

# Fun in the Sand

- 1. What did the kids make with the sand?
  - 2. What hit the sand man?
    - ( ) a truck
    - a ship
    - ( ) a wave


Name \_\_\_\_\_

9.3

# slump

'n.	
νου	
pe i	_
əf tı	
82	-
ıniı	
пеа	_
ne 1	_
t 0).	
leas	
at	
ate	
ustr	
illi	
nld	
rogs	
148 3	
ıdeı	
Stu	
copy the word on the line. Students should illustrate at least one meaning of the word.	
e li;	
ctp :	
то 7	
ora	
$e \ w$	
th	
(do.	
nts c	
der	
stu	
ive	
irections: Have students	
ns:	
ctio	
ire	
Q	I

## sag

word.	
fthe u	
ino oi	0
mean	
st one	
it least o	
rate a	
illusi	
ould	
nts sh	
stude	
ine.	
the 1	
word on the	
he wor	
ev the	`
ts coi	7
studen	
Have	
ctions:	
Dire	


This is a story your child has read at school. Encourage your child to read the story to you, using his or her finger to point word by word, and then talk about it together.



## The Bees

The red ants left. But then the bees got Lee! The bees stung Lee on his cheek and on his feet.

Scott ran up to help Lee. Then he went and had a chat with the bees.



"Bees," said Scott, "why sting Lee the Sheep? He is a sweet sheep."

One bee said, "Bees will be bees."

One b**ee** said, "I must be me."

Then Scott got mad. He said, "Sting the pig. Sting the hens! Sting the cat. Sting the dog. But let Lee be!" And the bees let Lee be.



1. cake cane

2. w<u>e</u> w**ee**p

3. date dot

4. they their

5. man m**a**ne

6. lake lack

7.	r <b>ate</b>	r <b>a</b> ke	
8.	b <u>e</u>	b <b>ee</b> s	
9.	s <b>ale</b>	st <b>ale</b>	
10.	h <u>e</u>	heel	
11.	tr <b>a</b> de	track	
12.	pl <b>ate</b>	p <b>ale</b>	

# Skates

1. When did Jade get skates?

2. What is one thing Scott asks Jade?


This is a story your child has read at school. Encourage your child to read the story to you, and then talk about it together. The bolded letters 'a-e' are a new spelling your child is learning.



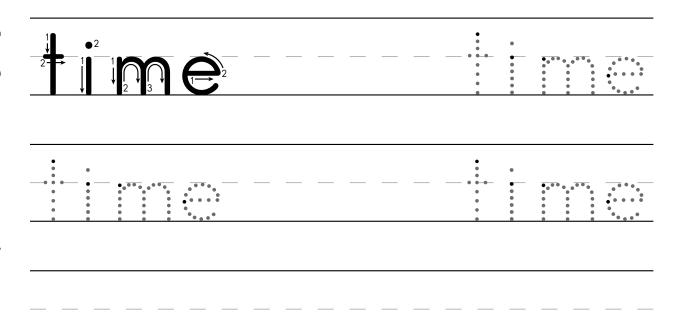
## Cake and Grapes

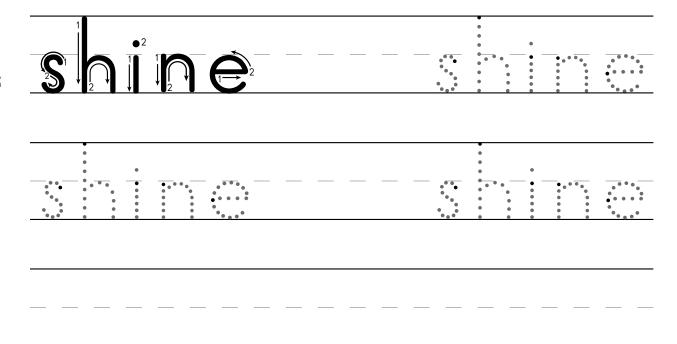
Scott got a cake to share with his pal Jade. Jade got a bunch of red grapes to share with Scott.

Scott went to Jade's and gave Jade the cake. Jade gave Scott the grapes. Then the kids sat and ate. Jade ate all of Scott's cake. Scott ate all of Jade's grapes.



# $\int_{2}^{2} \operatorname{as in} \int_{2}^{2} \int_{3}^{2} \operatorname{ex} ds$





# Directions: Have students write each word under its matching picture.

# In the box <u>are</u> the names of the 4 things. Print the names on the lines.

bike slide

bride smile









# hike


# mile

This is a story your child has read at school. Encourage your child to read the story to you, and then talk about it together.



## Fun in the Sand

Scott is with Jade and Dave. The kids dig in the sand. They shape the sand. They make a sand man.

A big wave hits. The kids can't save their sand man from the wave. The sand man gets wet. He slumps. He sags. He drips.

The sand man is a mess. But the kids are not sad. They run and splash in the waves.



bike likes cake

1. She \_\_\_\_\_ hide and seek and the slide.

2. Dan rode his \_\_\_\_\_\_to Sam's.

3. Yum! That is a sweet

55

time tree trades

4. H<u>e</u> lik**e**s grapes, and sh<u>e</u>

5. A swing hangs from the

6. Can she tell me what it is?

# A Fine Hike

1. Where did Clive's dad set up the tent?

- 2. When did Scott and Clive hike to the lake to fish?
  - at five
  - ( ) at nine
  - at six

# pride


Have your child read and copy each word under the matching picture. If necessary, identify the pictures for your child.



1. bik**e** 





2. nine

9

8

3. dime






## 4. kite





5. f**ire** 





6. sl**i**d**e** 









rid ride



kit kite



win wine



slid slide



rip ripe



twin twine




fin fine



sit site



dim dime



rip ripe



spin sp**i**ne



shin shine

## The Bike Ride

- 1. Meg's t**ire** hit . . .
  - a branch.
  - a bump.
  - a rock.
- 2. Which kid fell? Tell what that kid did when they fell.


		g sm		 
- — -	 	 	 	 

This is a story your child has read at school. Encourage your child to read the story to you, and then talk about it together.



## Skates

Jade got skates when she was six. Scott just got his last week. He is scared to get up on his skates.

"Is this safe?" Scott asks. "What if  $\underline{I}$  trip and get a scrape? What if  $\underline{I}$  hit a tree? What if  $\underline{I}$  see a snake?"

"It is safe!" says Jade. "Just skate."

Jade helps Scott skate. Scott slips once. Then he gets the hang of it.

"Jade," he yells, "it's fun to skate!"



## The Plane Ride

1. What did Scott and Meg ride in?

2. Which kid said that Big Lake did not seem so big?

	3. Meg said the truck was the size of a
	pl <b>ane</b> .
	van. dot.
elow.	Odot.
ıption b	
rite a ca	
then w	
ory and	
of the st	
a part o	
lustrate	
dents il	
save stu	
ne box, I	
s: In th	
Directions: In the box, have students illustrate a part of the story and then write a caption below.	
$\bigcirc$	

# rent


# strip


for future practice.

Your child has been taught to read words with the separated digraphs 'a\_e' as in *cake*, 'i\_e' as in *time*, and the double-letter spelling 'ee' as in *keep*. Words with separated digraphs are hard to read at first because the reader has to recognize that even though the spelling for the vowel sound is separated by a consonant, the separated letters represent a single sound. Ask your child to cut out the word cards. Show the cards to your child and have your child read them. Extension: You read a word aloud and have your child write down the sounds, one

at a time, paying attention to the separated digraphs. Please keep and use the cards

tribe	speech	drive
shape	sweet	chime
free	crate	b <b>a</b> ke
flame	prize	flee

© 2013 Core Knowledge Foundation

- 1. Can a rake run?
- 2. Is it time to get in bed?
- 3. Is a smile the same as a grin?
- 4. Is a square a shape?
- 5. Can a grape sing?
- 6. Is theft a crime?

7. Is a <b>lime</b> gr <b>ee</b> n?	
8. Is cake sweet?	
9. Can a v <b>a</b> s <b>e</b> jump?	
10. Can a sn <b>a</b> ke ride a bike?	
11. Can a dog sk <b>ate</b> ?	
12. Can an ox r <b>i</b> d <b>e</b> a hen?	

1. \_\_\_\_\_

2.\_\_\_\_\_

3.\_\_\_\_

4.\_\_\_\_

5.\_\_\_\_

6.\_\_\_\_

7. \_\_\_\_\_

\_\_\_\_\_\_

\_\_\_\_\_

\_ \_ \_ \_ \_ \_ \_ \_ \_

th<u>ey</u> my by

\_\_\_\_

1. I like \_\_\_\_\_ name a lot.

\_\_\_\_

2. The bike is \_\_\_\_\_ the shed.

3. The kids <u>are</u> sad

\_\_\_\_ can't sk**ate**.

th<u>ei</u>r h<u>e</u> m<u>e</u>

4. If I chase the cat, it will

be scared of \_\_\_\_\_.

5. The men got \_\_\_\_\_

hats at that shop.

6. James is glad that

can swim.

This is a story your child has read at school. Encourage your child to read the story to you, and then talk about it together. The bolded letters 'i-e' are a new spelling your child is learning.



## A Fine Hike

Scott is on a hike with Clive and Clive's dad. They hike three miles up a big hill.

At the top of the hill, Clive's dad says, "This is where we will camp." He drops his pack on the grass. Scott and Clive help him set up the tent.



At five, Scott and Clive hike to the lake to fish. They get five fish!

At dusk, the kids hike back to camp.

Clive's dad makes a fire. The kids

munch on hot dogs.

At nine, they get in their tent. They are all tired. They smile as they sleep.



Name

17.1

# 

## Print the word where it fits best.

1. home





2. nose





3. rose





# cash


This is a story your child has read at school. Encourage your child to read the story to you, and then talk about it together.



## The Bike Ride

Scott's sis, Meg, likes to ride a bike.

Once Meg went on a bike ride with Scott. Meg's tire hit a rock and she fell off the bike.

Meg was brave. She did not yell. She did not sob. She got back on the bike. Then she said, "Let's ride!"

"Meg," Scott said, "I am glad my sis is so brave!"

That made Meg smile with pride!



hope

made

time

1. It is \_\_\_\_\_ to get in

bed.

2. We \_\_\_\_\_ a sweet

cake.

3. I \_\_\_\_\_ Dad will let

me get a dog!

Unit 10

broke bone see

4. The glass fell and

5. Stan gave the dog a

6. When will we

him next?

## The Gift

- 1. What is the name of the shop that Liz went to?
  - OHope's Doll Shop
  - OHope's Hat Shop
  - OHope's Dress Shop

2. What did Liz get Meg?


## The Sled Ride

1. Which kid got on the sled last? Where did that kid sit?

2. What did the sled hit?

95

3. <u>Wl</u> br <b>o</b> k	hich b <b>one</b> s did J <b>a</b> de feel like sh <u>e</u> e?
	leg b <b>one</b> s
. <u>.</u>	hand bones
onso nonda	back bones
2 2 2 2 2 2 2 2 2 2 2 2 2 2 2 2 2 2 2 2	
ony ana m	
d n manaca	
cox) care	

# steer

 	 	_

# drag

99

This is a story your child has read at school. Encourage your child to read the story to you, and then talk about it together.



## The Plane Ride

Scott's dad rents a plane. He asks Scott and Meg to ride with him in the plane. The kids smile and nod.

The kids get in the plane. They click on their belts. Then their dad takes off. The plane picks up speed. By the time it gets to the end of the strip, it lifts up.



The kids can see lots of things from the plane.

"That's Big Lake!" says Scott. "But it's not so big from up here, is it? It seems like it's just a frog pond!"

"What's that?" Meg asks.

"That's a truck," says Scott.

"A truck?" says Meg. "But it's the size of a dot!"

Scott and Meg smile. It's fun to ride in a pl**a**ne.





hop hope



rob robe



mop mope



cod code



tot tote



rat rate



1. bake bike

2. cheek chick

3. nose note

4. fine fin

- 5. hole pole
- 6. bee beet -----

7.	d <b>ime</b>	d <b>o</b> me	
8.	g <b>ate</b>	g <b>a</b> me	
9.	gr <b>o</b> ve	gr <b>a</b> ve	
10.	k <b>ee</b> p	kept	
11.	m <b>ale</b>	mile	
12.	r <b>ate</b>	rat	

# tote bag


Your child has been taught to read several new Tricky Words and has been practicing reading words with the separated digraphs 'a\_e' as in *same*, 'i\_e' as in *life*, and 'o\_e' as in *vote*. Ask your child to cut out the word cards and arrange them to make phrases. The phrases can make sense or be silly. Have your child read the phrases.



on	th <u>e</u> y	three
ride	<u>are</u>	b <b>i</b> k <b>e</b> s
cakes	h <u>ere</u>	w <u>e</u>
those	тy	bake

# Scott's Snack Stand

- 1. What did Scott get from the shop?
  - a bike
  - nuts
  - plums

2. What did the nuts cost Scott?


This is a story your child has read at school. Encourage your child to read the story to you, and then talk about it together.



## The Gift

Scott and Meg's mom is named Liz. She stops off at Hope's Dress Shop.

"Hope," Liz says, "I need a doll's dress. The dress on Meg's doll has a bunch of holes in it."

"Well," says Hope, "here's a dress. It's a doll's size, and it's on sale."



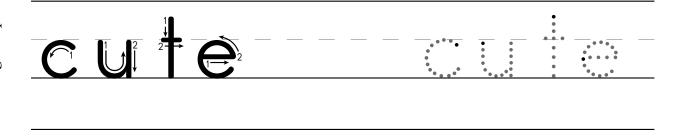
"This is just what I need!" says Liz. "It will fit Meg's doll, and Meg likes green!"

Hope drops the dress in a bag. Liz hands Hope cash. Hope hands the bag to Liz.


Hope is glad. She has made a sale. Liz is glad, as well. She has a gift to take home to Meg.




# 

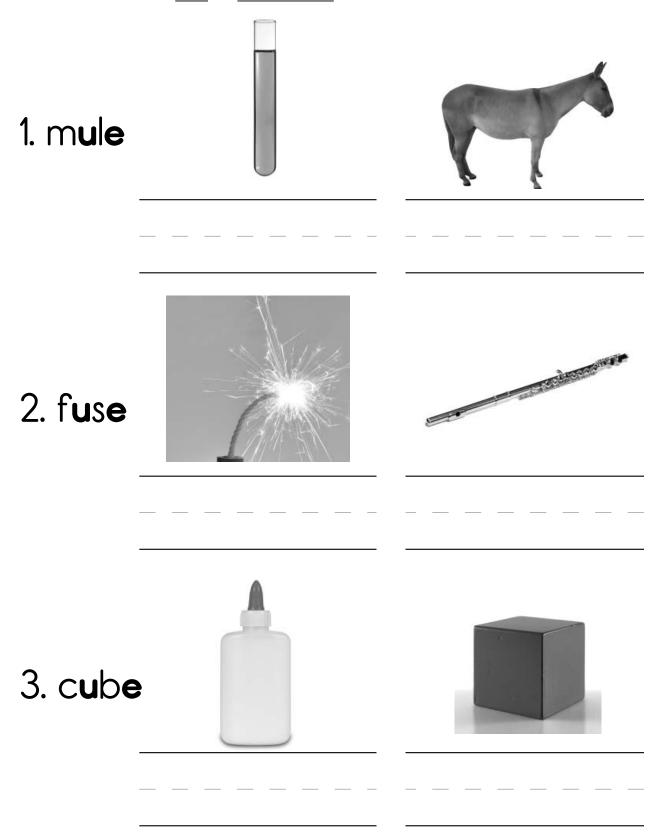








## Print the word where it fits best.



# chimp


## zone


This is a story your child has read at school. Encourage your child to read the story to you, and then talk about it together.



### The Sled Ride

"I'll drive!" said Scott, as he sat on the sled. Jade and Meg got on next. Dave was the last one on the sled. He sat in back.

The sled slid off. It went fast.

"Scott," Jade said, "steer to the left! There's a big stone there by the—"

Smack! The sled hit the st**one**. The kids fell off.



Scott went to check on Jade.

"Ug!" Jade said. "I feel like I broke all the bones in my leg!"

"Hop on the sled," Scott said. "I will drag it home."

Meg went to check on Dave.

Dave said, "I froze my nose!"

"Hop on the sled with Jade," said Meg. "Scott and I will drag it home."



# In the Pet Shop

1. What is in the pen with the chimp?

2. Why can't Scott take the chimp home?

	3. What pet can Scott t <b>a</b> k <b>e</b> h <b>o</b> m <b>e</b> ?
	a chimp
	a dog
:10w.	a fish
aption o	
write a c	
unastrate a part of the story and then write a caption below.	
ne story .	
part of	
tustrate a	
c, nave st	
n the box	
Urrections: In the box, have students	
Uir	


Have your child read and copy each word under the matching picture. If necessary, identify the pictures for your child.



cube mule

fuse sheep









# rose fire grapes tree









## Scott Bakes a Cake

- 1. What did Scott help make?
- 2. What did Scott crack and mix?


# frost

 	- — — —	 	

This is a story your child has read at school. Encourage your child to read the story to you, and then talk about it together.



## Scott's Snack Stand

Scott has a snack stand. Last week, he rode his bike to a shop to get nuts to sell at his stand. He got three big bags of nuts. The nuts cost him a lot of cash.

Scott slid the bags in his tote bag. Then he rode home.

When he got home, he got his mom to help him make hot spice nuts on the stove top.



Then Scott set up his stand.

"Hot spice nuts!" he said. "Get a bag of hot spice nuts! Just one buck!"

A kid came by and got a bag of nuts. Then a man got a bag. Then the man's wife got a bag. He made back the five he had spent on nuts, plus ten in cash!



1. Are you at home?

2. Can a cat **u**s**e** a pen?

3. Is a frog as big as a mule?

4. Is a rose a plant?

5. Is a st**one** as soft as a bed?

6. Is your home in a tree?

7. Can a dog dig a hole?	
8. Is a c <b>u</b> b <b>e</b> a sh <b>a</b> p <b>e</b> ?	
9. Is there a chimp with a green nose in this class?	
10. Is a rope a lot like a string?	
11. Can y <u>ou</u> sm <b>ile</b> ?	
12. Is <u>there</u> a kid in this class with no b <b>o</b> n <b>e</b> s?	

1.

2

3.

4

5.

Directions: Have students copy and then write from memory each Tricky Word.

O.

7.

| |------

| - - - - - - - - - | | \_\_\_\_\_\_

| - - - - - - - - - - - - - | \_\_\_\_\_

\_\_\_\_\_

\_ \_ \_ \_ \_ \_ \_ \_ \_ \_

so no your

1. Mom said yes, but Dad

said \_\_\_\_\_.

2. Is this \_\_\_\_\_ cake?

3. That rose is \_\_\_\_\_ big!

y<u>ou</u> my by

4. Did the dog like \_\_\_\_?

5. There is a stone the path.

6. This is \_\_\_\_\_ home.

1. chop ship shop shot

2. smack mash mesh smash

3. quit bench queen quench

4. then sing thin thing

5. them thug thump trip

6. tee trade tree free
------------------------

7. poke Jade junk joke

8. wake wade wide woke

9. fine fire five fish

10. cut cute kite cube

1. what where was were

2. here were where when

3. why which when what

4. all a are the

5. they your the their

6. you wl	ny no	your
-----------	-------	------

7. me she he be

8. one once from word

9. so from of one

10. their says said so

#### Kindergarten CKLA End-of-Year Summary

Record the following information, and place Worksheets 26.1, 26.2, and 27.1 in a folder for next year's teacher.

Student Name:		
Date:		
Kindergarten Teacher Name:		
Recommended Placemen	it for N	Next Year (check one)
On Level		Slightly Below Level
Above Level		Needs Intensive

Remediation

	Assessment Scores
0/	Worksheet 26.1: Part 1A Decodable Word Reading Score ( /10)
%	Worksheet 26.2: Part 1B Tricky Word Score ( /10)
%	Worksheet 27.1: Part 2 Sound Writing Score (/15)
	Worksheet 27.5: If needed, Part 3 Individually Administered Letter Sounds Score (/35)
Optional	rart 5 murviduany Administered Letter Sounds Score (/55)
	Worksheet 28.1: Part 4 Writing Lowercase Letters ( /26)
	(This is an optional assessment and is not included in the End-of-Year Student Performance Task Assessment Scoring Interpretation.)
Optional	
	Worksheet 28.2: Part 5 Uppercase Letter Names ( /26)
%	(This is an optional assessment and is not included in the End-of-Year Student Performance Task Assessment Scoring Interpretation.)

Missed Tr	ricky Words	from Work	sheet 26.1 (li	st words)
<del></del>				
Missed S	Spellings from	m Workshee	et 26.2 (list s	pellings)
If Needed, N	Missed Sound	ds from Wor	ksheet 27.1 (	(list sounds)
<del></del>				
<del></del>	<del></del>			<del></del>
<del></del>	<del></del>			

## The Cave

- 1. Where are Scott and Jade?
  - $\bigcirc$  at a l**a**ke
  - on a pl**a**ne
  - ( ) in a c**a**ve

2. Which kid likes bats?


# peek

		_	

# glide

1	•
d	<b>IP</b>

#### **Dear Family Member,**

This is a story your child has read at school. Encourage your child to read the story to you, and then talk about it together.



## In the Pet Shop

Scott is in a pet shop. He spots a chimp in a pen. The chimp hangs from a branch. Then he jumps up on a big red cube and grins at Scott.

Scott sings a tune to the chimp. The chimp waves back. Scott likes the chimp, and the chimp seems to like him!



"Mom," Scott says, "this chimp is so cute. He got up on his cube and waved at me! Can I take him home?"

"No," says his mom. "My home is a chimp-free zone."

Scott stares at the chimp. His mom can see that he is sad, so she tells him he can get a fish.

Scott is so sad he can't take the chimp home, but he is glad he gets to take a fish home.



1 ----

2. \_\_\_\_\_

3. \_\_\_\_

4. \_\_\_\_\_

5.

6. \_\_\_\_

7.

8. \_\_\_\_\_

# The Skiff Ride

1. What is a skiff?

2. Which kid steers the skiff?

 - — — —	 	 

# skiff


## crane

ents should illustrate at least one meaning of the word.
uderi
. Str
line
copy the word on the line. Stud
ord c
the u
сору 1
Have students
ıs: E
Direction

#### **Dear Family Member,**

This is a story your child has read at school. Encourage your child to read the story to you, and then talk about it together.



### Scott Bakes a Cake

Scott's mom bakes cakes with Meg.

"Scott," she says, "you can help us with this cake, if you like."

Scott shrugs. "Well," he says, "if y<u>ou</u> can **u**s**e** my help, I will help."

"It will be fun," says his mom. "You can crack the eggs."



Scott cracks three eggs and drops them in the dish.

Scott asks if he can mix up the eggs. Then he asks if he can add in the cake mix.

"Well," his mom says, "if you add the cake mix, then Meg gets to frost the cake."

"Can I help Meg frost it?" Scott asks.

Mom and Meg smile.

Meg says, "See, Scott. It's fun to bake a cake!"



Name \_\_\_\_\_

- 1. \_\_\_\_\_ 'm' > /m/ as in *mat*
- 19. \_\_\_\_\_ 'r' > /r/ as in red
- 2. \_\_\_\_\_ 'a' > /a/ as in *at*
- 20. \_\_\_\_\_ 'u' > /u/ as in up
- 3. \_\_\_\_\_ 't' > /t/ as in tip
- 21. \_\_\_\_\_ 'w' > /w/ as in wet
- 4. \_\_\_\_\_ 'd' > /d/ as in dig
- 22. \_\_\_\_\_ 'j' > /j/ as in *job*
- 23. \_\_\_\_\_ 'y' > /y/ as in yes
- 6. \_\_\_\_\_ 'c' > /k/ as in *cat*
- 24. \_\_\_\_\_ 'x' > /x/ as in box
- 7. \_\_\_\_\_\_ 'g' > /g/ as in *get*
- 25. \_\_\_\_\_ 'k' > /k/ as in *kid*
- 16. \_\_\_\_\_ 'ch' > /ch/ as in *chip*
- 9. \_\_\_\_\_\_ 'n' > /n/ as in *nut*
- 27. \_\_\_\_\_ 'sh' > /sh/ as in *ship*
- 10. \_\_\_\_\_ 'h' > /h/ as in hug
- 28. \_\_\_\_ 'th' > /th/ as in *thin* or /th/ as in *this*
- 11. \_\_\_\_\_ 's' > /s/ as in *sit*
- 29. \_\_\_\_\_ 'qu' > /qu/ as in *quit*
- 12. \_\_\_\_\_ 'f' > /f/ as in fun
- 30. \_\_\_\_\_ 'ng' > /ng/ as in sing
- 13. \_\_\_\_\_ 'v' > /v/ as in van
- 31. \_\_\_\_\_ 'ss' > /s/ as in *toss*
- 14. \_\_\_\_\_ 'z' > /z/ as in zip
- 32. \_\_\_\_ 'ck' > /k/ as in rock
- 15. \_\_\_\_\_\_ 'p' > /p/ as in *pet*
- 33. \_\_\_\_ '11' > /1/ as in *bill*
- 16. \_\_\_\_\_\_ 'e' > /e/ as in *end*
- 34. \_\_\_\_\_ 'ff' > f as in *stuff*
- 17. \_\_\_\_\_ 'b' > /b/ as in *bug*
- 35. \_\_\_\_\_ 'ee' > /ee/ as in *bee*
- 18. \_\_\_\_\_\_ '1' > /1/ as in leg
- Total correct \_\_\_\_\_/35

1

2. \_\_\_\_\_

3. \_\_\_\_\_

4. \_\_\_\_\_

5.

6. \_\_\_\_

7.

8. \_\_\_\_\_

17.

18.

19.

20.

21.

22.\_\_\_\_

23.\_\_\_\_

24.\_\_\_\_\_

25.\_\_\_\_\_

Name \_\_\_\_\_

28.2

1. A W E I

2. T Y U W

3. O P T M

4. F G H N

5. K L Z C

6. C B S D

7. D X Z B

8. N I H M

9. C R N M

10. L Y P G

11. E A I W

12. N H T K

13. B D P Q

14.	R	L	Т	F
15.	S	Т	М	K
16.	X	V	Т	Z
17.	I	Т	J	L
18.	Υ	I	J	F
19.	I	Е	U	J
20.	В	0	D	Q
21.	Z	S	Ν	Т
22.	Ν	М	Q	K
23.	Z	U	W	D
24.	Т	Α	G	Е
25.	U	В	V	D
26.	Α	W	E	X

1.



nose

hose

rose

2.



sheep

feet

beet

3.



cave

lake

rake

Ц



bite

beet

bike

5.



lime

kite

dime

rope hope ripe teeth teen tree 8. rate rake lake home robe rope fume mute mule

This is a story your child has read at school. Encourage your child to read the story to you, and then talk about it together.



## The Cave

Scott and Jade <u>are</u> on a hike. Jade spots a cave and peeks in.

"<u>Are</u> th<u>ere</u> bats in th<u>ere</u>?" Scott asks.

"I can't tell," Jade says, "but I hope so! I like bats!"

"Ick!" says Scott. "Bats are not cute."



Scott and Jade step in the cave.

Jade yells, "Bats, <u>where</u> <u>are</u> <u>you</u>? Wake up!"

Scott says, "Let the bats sleep."

Just then a bat glides up. It flaps its wings. It dips and spins.

Jade stares at the bat and smiles.

Scott ducks and yells, "Hide! A bat!"



## Lunch Trades

- 1. What is in Dave's lunch bag?
  - 2. What will Ling trade?
    - a hot dog
    - Chips
    - ( ) ham

	3. What things <u>are</u> in Scott's lunch bag?
	a fish bone, lump of fat, and a wet sock
ı below.	chips, ham, a bun, and red gr <b>a</b> p <b>e</b> s
ite a captioi	chips, a can of pop, and grapes
Directions: In the box, have students illustrate a part of the story and then write a caption below.	
n the bo	
tions: L	
Uıreı	

This is a story your child has read at school. Encourage your child to read the story to you, and then talk about it together.



## The Skiff Ride

"Let's t**a**k**e** a r**i**d**e** in my skiff," says Scott.

"What's a skiff?" asks Ling.

"Um, it's like a ship," says Scott, "but not so big."

The kids run to the dock. They can swim well, but, to be safe, they slip on life vests. Scott and Ling get in the skiff.



Scott steers the skiff. He steers it to the west side of the lake. The skiff glides in the wind.

Ling spots lots of fun things.

"I see ducks by that pine tree!" she yells.

"Is that a fish?" Scott asks.

"There's a cr**a**n**e**!" Ling adds.

She says, "Scott, this is so much fun!"



Directions: For each word, have students count the sounds. Have students write the number of sounds in the box and copy the smile 2. tree

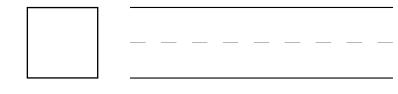
3. brake

4. hole

5. shade

6. sp**i**k**e** 

word on the line.



8. r <b>o</b> p <b>e</b>	
9. bride	
10. c <b>o</b> n <b>e</b>	
11. sl <b>ee</b> p	
12. pl <b>a</b> n <b>e</b>	
13. b <b>ee</b>	
14. s <b>i</b> z <b>e</b>	



Check the words that are the best fit.

1



O Jane has a kite.

O Jane has a bike.

2



My cat is cute.

My hat is cute.

3.



O This is a rose.

 $\bigcirc$  This is a nose.

4



 $\bigcirc$  His sheep smell.

○ His feet smell.

5



O She is at the lake.

 $\bigcirc$  She is in bed.

6.7.8.



- O Dave rakes the grass.
- O Dave bakes ham.



- O He seems sad.
- He seems glad.



- O Those are fish.
- Those are pigs.

9.



- He has a cute pup.
- O He has a cute cat.

10.



- They sit and smile.
- They sit on bikes.



## Make a line from the words to the things.

1. sheep



2. bike



3. t**a**p**e** 



4. c**u**be



5. snake



6. trees



### 7. deer



8. slide



9. plate



10. c**a**ne



11. c**o**ne



12. b**ee** 



1. a red fl**ame** a red fr**ame** 

2. he runs in she runs in

3. pass the cone pass the cane

4. their bikes the bikes

5. a hive of bees bees in a hive

6. you and Mom your mom

7. wake him up woke him up

8. they are mute they are cute

9. a lot of feet a lot of feed

10. the green tin the green lime

11. shade of red dash of red

12. on this side on this site



mop m**o**p**e** 



**cabe** 



fine



kite



cute



not n**o**t**e** 







mane

cub cube





pin pine



cane



This is a story your child has read at school. Encourage your child to read the story to you, and then talk about it together.



### **Lunch Trades**

Dave checks his lunch bag. "No!" he fumes. "It's ham. I ate ham all week! Will you trade, Ling?"

"I'll tr**ade** my hot dog," Ling says, "but not my chips. Will you trade your lunch, Scott?"

"I will trade," Scott says, "but you will not like what Mom gave me."



"Why?" asks Ling. "What's in your bag?"

"A fish bone, a lump of fat, and a wet sock," says Scott.

"No to all of those!" says Ling.

"Ug!" says Dave. "No trade!"

As Ling and Dave trade, Scott keeps his bag. He does not tell Ling and Dave what he has in his bag. He has chips, ham, a bun, and a bunch of red grapes. Scott likes all of the things in his bag. He will not trade them.





This is a story your child has read at school. Encourage your child to read the story to you, and then talk about it together.



## Mike's Tale

The kids sat by a fire.

"Let's all tell tales," said Ling. "Then we can vote on which tale is the best!"

"Let me tell mine!" Mike said. "My tale will scare you."

"No!" said Dave, "You can't scare m<u>e</u>!"



"Well," said Mike, "we will see!" "There's a grump," Mike said, "that makes its home close to this spot. It's big. It has long fangs. It sleeps when the sun is up and wakes when the sun sets. The grump can smell kids. It likes to grab them and . . ."

Just then, there was a snap.

"What was that?" Dave said.

"It was just a twig," Ling said.

"But what made it snap like that?" said Dave.



Dave was scared.

"EEEEEEEEEEEEE!" he said. "IT'S THE GRUMP! RUN! RUN FROM THE GRUMP!"

Dave got up to run, but Ling said, "It's not the Grump! It's just Meg!"





This is a story your child has read at school. Encourage your child to read the story to you, and then talk about it together.



### Green Grove Glade

Dave and Scott hike to Green Grove Glade with their moms and dads.

They stop at the gate and a man says, "Moms and dads, rest here where you can see your kids as they run, jump, and slide."

Scott and Dave are glad this is a spot for kids. They are glad their moms and dads are close if they get tired.



The kids swing on the swings. They slide on the slides. They ride on the rides. When they get tired, they get their moms and dads and hike back to their homes.

"Was it fun, Scott?" his mom asks when they get home.

Scott nods and smiles.

"What was it like?" she asks.

Scott grins and quips, "It was fun, Mom! Green Grove Glade is a fun spot for kids!"



This is a story your child has read at school. Encourage your child to read the story to you, and then talk about it together.



### The Boss

"Meg," Scott says, "when Mom and Dad <u>are</u> on their trip, I will be the boss here."

"Y<u>ou</u> <u>are</u> not the boss of m<u>e</u>!" says Meg.

"I'm the boss!" says Scott.

"You are not!" says Meg.



Scott glares at Meg. Meg glares back at him. Just then Mom steps in and taps Scott on the back. "Scott," she says, "meet Jen. Jen will be the boss till Dad and I get back."

"Meg's boss?" Scott asks.

"Meg's boss and Scott's boss," his mom says.

"Rats!" says Scott. "When will I get to be the boss?"



This is a story your child has read at school. Encourage your child to read the story to you, and then talk about it together.



## The King of Kites

"What's that?" Dave asks.

"It's a kite I made," says Scott.

"Can I help you test it?" Dave asks.

"Yes," says Scott.

The kids take the kite close to the lake to test it. Scott grabs the string. Then he runs as fast as he can.



The wind grabs Scott's kite. The kite zips up. It rides on the wind. It shines in the sun. The wind lifts it up till it is just a speck.

Dave cheers.

"Scott," he yells, "y<u>ou</u> <u>are</u> the man! That kite you made is the best kite of all time! You are the King of Kites!"



## Mike's Tale

1. Which kid had a tale to tell?

2. What scared Dave?

	3. What made the twig snap?
	the grump
	<ul><li>✓ Meg</li><li>✓ Mike</li></ul>
	Mike
ı below.	
rections: In the box, have students illustrate a part of the story and write a caption below.	
write a	
ory and	
of the st	
a part	
llustrate	
ıdents i.	
have stı	
he box,	
ıs: In t	
rection	



## Green Grove Glade

- 1. What is Green Grove Glade?
- 2. What is one fun thing at Green Grove Glade?

nat will Sc e is l <b>i</b> ke?	1113 1110	
 - <u> </u>	 	 

## The Boss

1. What made Meg mad?

2. Tell what Mom said to Scott.


# The King of Kites

1. What did Scott make?

2. Where did Scott and Dave test the kite?


3. D <b>a</b> ve said Scott is
the King of Kites.
the Kite Kid.
the Kite Man.

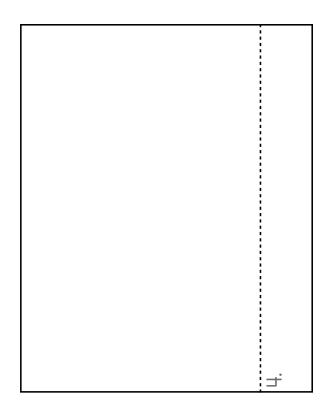
Scott cracks thr**ee** eggs and drops them in the dish, one by one.


Mom tells Scott that he can help make the cake.

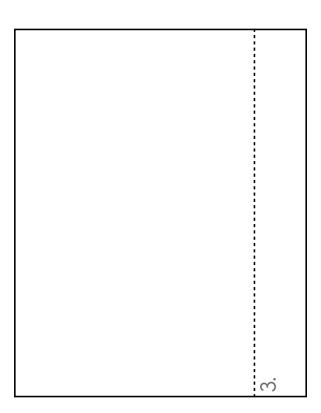
Meg says, "See, Scott. It's fun to bake a cake!"

Scott asks Mom if he can add in the cake mix.









Fill in the gaps.

6. b\_\_\_k\_\_

7. b\_\_\_k\_\_

8. w\_\_\_k\_\_\_

9. w\_\_\_k\_\_\_

10. ch\_\_\_k\_\_\_

Directions: Have students write the words containing the lil sound spelled "under the "header and the words containing the lil sound spelled "and the words containing the light one of the light of the light one of the light of the light one of

spin	sp <b>i</b> n <b>e</b>		
shin	pine		
quit	pin		
sh <b>i</b> n <b>e</b>	quite		

as in b <u>i</u> t	as in b <u>i</u> t <u>e</u>		
no 1_e neader.			
maer me			
.,			
The Itel sound speuca			

cub	c <b>u</b> b <b>e</b>		
us	fuzz		
m <b>ute</b>	use		
f <b>u</b> s <b>e</b>	mutt		

as in c <u>u</u> t	as in c <u>u</u> t <u>e</u>		

## Print the word where it fits best.

1. cake





2. bik**e** 





3. **ro**be





# 4. c**u**b**e**





5. c**a**ne





6. smile







## Print the names of the things.

# grape grade




# home hand



## frill fire



# mute mule



# dime deem

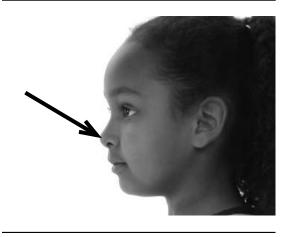
# clap cape





hose nose

gate rake





In the box <u>are</u> the names of the 6 things. Print the names on the lines.

lake	gl <b>o</b> be
feet	m <b>ule</b>
bik <b>e</b>	sn <b>a</b> k <b>e</b>













cone grapes
cube bones
sleep bride









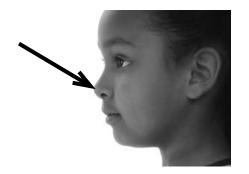




rope nose

cone stone











# home bones rose





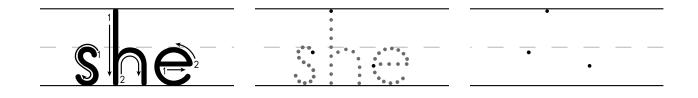




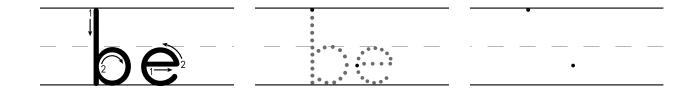


Print the words.




















Print the words.








Print the words.

\_\_\_\_\_

YOU! IF

YOU!



## CORE KNOWLEDGE LANGUAGE ARTS

## Series Editor-in-Chief E. D. Hirsch, Jr.

## President Linda Bevilacqua

#### **EDITORIAL STAFF**

Carolyn Gosse, Senior Editor - Preschool Khara Turnbull, Materials Development Manager Michelle L. Warner, Senior Editor - Listening & Learning

Mick Anderson Robin Blackshire Maggie Buchanan Paula Coyner Sue Fulton Sara Hunt Erin Kist Robin Luecke Rosie McCormick Cynthia Peng Liz Pettit Ellen Sadler Deborah Samley Diane Auger Smith Sarah Zelinke

### **DESIGN AND GRAPHICS STAFF**

Scott Ritchie, Creative Director

Kim Berrall Michael Donegan Liza Greene Matt Leech Bridget Moriarty Lauren Pack

## CONSULTING PROJECT MANAGEMENT SERVICES

ScribeConcepts.com

#### Additional Consulting Services

Ang Blanchette Dorrit Green Carolyn Pinkerton

## **A**CKNOWLEDGMENTS

These materials are the result of the work, advice, and encouragement of numerous individuals over many years. Some of those singled out here already know the depth of our gratitude; others may be surprised to find themselves thanked publicly for help they gave quietly and generously for the sake of the enterprise alone. To helpers named and unnamed we are deeply grateful.

#### CONTRIBUTORS TO EARLIER VERSIONS OF THESE MATERIALS

Susan B. Albaugh, Kazuko Ashizawa, Nancy Braier, Kathryn M. Cummings, Michelle De Groot, Diana Espinal, Mary E. Forbes, Michael L. Ford, Ted Hirsch, Danielle Knecht, James K. Lee, Diane Henry Leipzig, Martha G. Mack, Liana Mahoney, Isabel McLean, Steve Morrison, Juliane K. Munson, Elizabeth B. Rasmussen, Laura Tortorelli, Rachael L. Shaw, Sivan B. Sherman, Miriam E. Vidaver, Catherine S. Whittington, Jeannette A. Williams

We would like to extend special recognition to Program Directors Matthew Davis and Souzanne Wright who were instrumental to the early development of this program.

#### **S**CHOOLS

We are truly grateful to the teachers, students, and administrators of the following schools for their willingness to field test these materials and for their invaluable advice: Capitol View Elementary, Challenge Foundation Academy (IN), Community Academy Public Charter School, Lake Lure Classical Academy, Lepanto Elementary School, New Holland Core Knowledge Academy, Paramount School of Excellence, Pioneer Challenge Foundation Academy, New York City PS 26R (The Carteret School), PS 30X (Wilton School), PS 50X (Clara Barton School), PS 96Q, PS 102X (Joseph O. Loretan), PS 104Q (The Bays Water), PS 214K (Michael Friedsam), PS 223Q (Lyndon B. Johnson School), PS 308K (Clara Cardwell), PS 333Q (Goldie Maple Academy), Sequoyah Elementary School, South Shore Charter Public School, Spartanburg Charter School, Steed Elementary School, Thomas Jefferson Classical Academy, Three Oaks Elementary, West Manor Elementary.

And a special thanks to the CKLA Pilot Coordinators Anita Henderson, Yasmin Lugo-Hernandez, and Susan Smith, whose suggestions and day-to-day support to teachers using these materials in their classrooms was critical.



## **C**REDITS

Every effort has been taken to trace and acknowledge copyrights. The editors tender their apologies for any accidental infringement where copyright has proved untraceable. They would be pleased to insert the appropriate acknowledgment in any subsequent edition of this publication. Trademarks and trade names are shown in this publication for illustrative purposes only and are the property of their respective owners. The references to trademarks and trade names given herein do not affect their validity.

All photographs are used under license from Shutterstock, Inc. unless otherwise noted.

#### **ILLUSTRATORS AND IMAGE SOURCES**

Cover: Shutterstock; Title Page: Shutterstock; Take Home Icon: Core Knowledge Staff; 1.1: Shutterstock; 3.1: Shutterstock; 5.2: Gail McIntosh; 7.1: Shutterstock; 7.2: Gail McIntosh; 8.2: Shutterstock; 9.1: Shutterstock; 9.5: Gail McIntosh; 10.3: Gail McIntosh; 11.1: Shutterstock; 11.4: Gail McIntosh; 13.2: Shutterstock; 14.1: Shutterstock; 14.3: Gail McIntosh; 16.4: Gail McIntosh; 17.1: Shutterstock; 17.3: Gail McIntosh; 19.4: Gail McIntosh; 20.1: Shutterstock; 21.2: Gail McIntosh; 22.1: Shutterstock; 24.3: Gail McIntosh; 26.8: Gail McIntosh; 27.5: Gail McIntosh; 28.3: Shutterstock; 28.4: Gail McIntosh; 29.2: Gail McIntosh; PP2: Shutterstock; PP3: Shutterstock; PP6: Gail McIntosh; PP7: Gail McIntosh; PP7: Gail McIntosh; PP9: Gail McIntosh; PP10: Gail McIntosh; PP10: Shutterstock; PP20: Shutterstock; PP21: Shutterstock; PP22: Shutterstock

Regarding the Shutterstock items listed above, please note: No person or entity shall falsely represent, expressly or by way of reasonable implication, that the content herein was created by that person or entity, or any person other than the copyright holder(s) of that content.



Unit 10 Workbook

Skills Strand KINDERGARTEN

The Core Knowledge Foundation www.coreknowledge.org